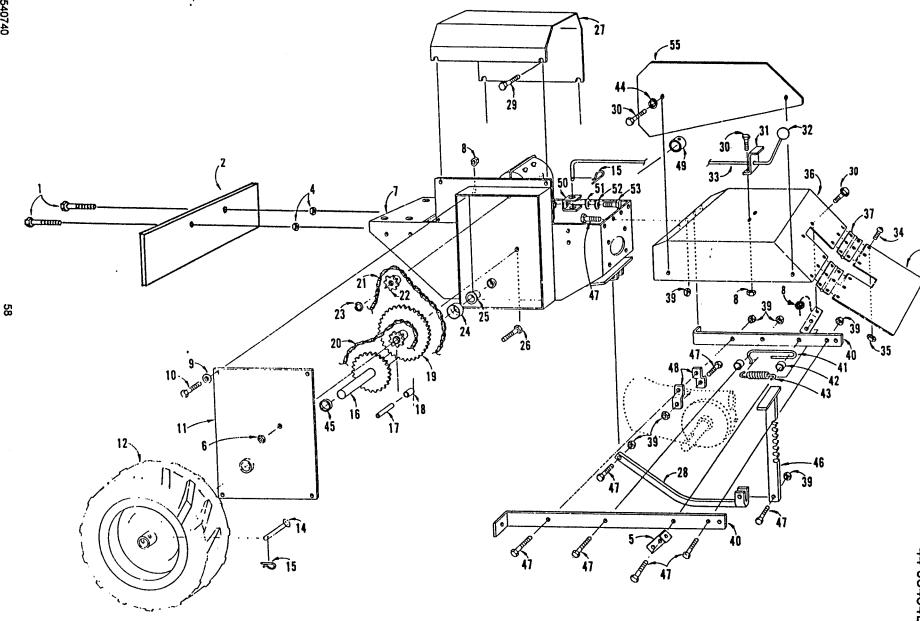
8 Hp Rear Tine Tiller Model: 23-8000E 44-03454E

56

					•.
KEY	PART		KEY	PART	
NO.	NO.	DESCRIPTION	NO.	NO.	DESCRIPTION
1.		Engine Briggs 8 HP (See Briggs	40.	620203	Spring-Pull Bar
		Dir.)	41.	620187	Spacer-Pull Bar Lock
2.	616284	Key .250 Square	42.	619221	Grip-Handle Bar
3.	617639	Pulley	43.	617878	Spacer-Idler
4.	623868	Belt-Tine Drive	44.	573857	Handle Bar Weldment
5.	619866	Belt Keeper	45.	622977	Throttle Control
6.	615724	Washer	46.	616052	Screw 10-24 x 2.00
7.	615948	Bolt	47.	616615	Nut 10-24 Centerlock
8.	623967	Spring-Idler Return	48.	622837	Spring-Idler Return
9.	572297	Idler Arm	49.	615898	Bolt .375-16 x 1.75
10.	616367	Idler Pulley	50.	621250	Pulley-Wheel Drive
11.	615906	Bolt .375-16 x 2.00	51.	571877	Belt Keeper
12.	616870	Pulley -—	52.	620831	Spring-Tine Drive
13.	624908	Nut .375-16 (Spacer)	53.	615963	Bolt .437-20 x 2.00
14.	623918	Spacer .75 O.D. x 1.00 LG	54.	620195	Knob-Handle Lock
15.	616854	Flat Washer	55.	312066	Bolt .312-18 x. 75
16.	617886	Bushing-Idler Arm	56.	615708	Flat Washer .312 Nom.
17.	616342	Nut .312-18 centerlock	57.	615807	Bolt .250-20 x 3.00
18.	617811	Flange-Bearing	58.	615591	Bolt .375-16 x 1.00
19.	617795	Bearing Assembly	59.	616862	Spring-Wheel Drive
20.	615831	Bolt .312-18 x 1.25	60.	621276	Cable-Clutch
21.	621284	Cable Assembly - Tine Drive	61.	621235	Pin-Clutch Engage
22.	616276	Key .187 SQ	62.	617126	Pin-Hair
23.	621607	Belt-Wheel Drive	63.	616243	Spring
24.	617316	Idler Pulley	64.	555441	Clutch Lever-Tine
25.	621581	Main Shaft	65.	555599	Clutch Lever-Wheel
26.	616268	Snap Ring	66.	616110	Bolt .312-18 x 1.75
27.	620112	Splined Coupling	67.	572941	Chassis Weldment
28.	615815	Bolt .312-18 x .75	68.	572073	Chain Cover-Inside
29.	311118	Lockwasher .312 Nom.	69.	572065	Chain Case
30.	615534	Woodruff Key	70.	617514	Screw-Self Tap
31.	619965	Transmission Assembly	71.	615666	Lockwasher .375 Nom.
32.	616375	Nut .250-20 Centerlock	72.	615740	Bolt .375-16 x 1.50
33.	620104	Pulley-Wheel Transmission	73.	572305	Idler Arm
34.	615922	Bolt .500-13 x 1.75	74.	571869	Cable Holder
35.	617787 -	Spacer .750 O.D.	75.	621003	Clip - Cable
36.	621649	Cable Assem. Wheel Dr.	76.	615492	Set Screw 5/16"
37.	555615	Pull Bar Weldment	77.	615484	Set Screw 1/4"
38.	572057	Saddle-Handle Mount	78.	623892	Collar Shaft Retaining
39.	616581	Nut .500-13 Centerlock	1		, and the second

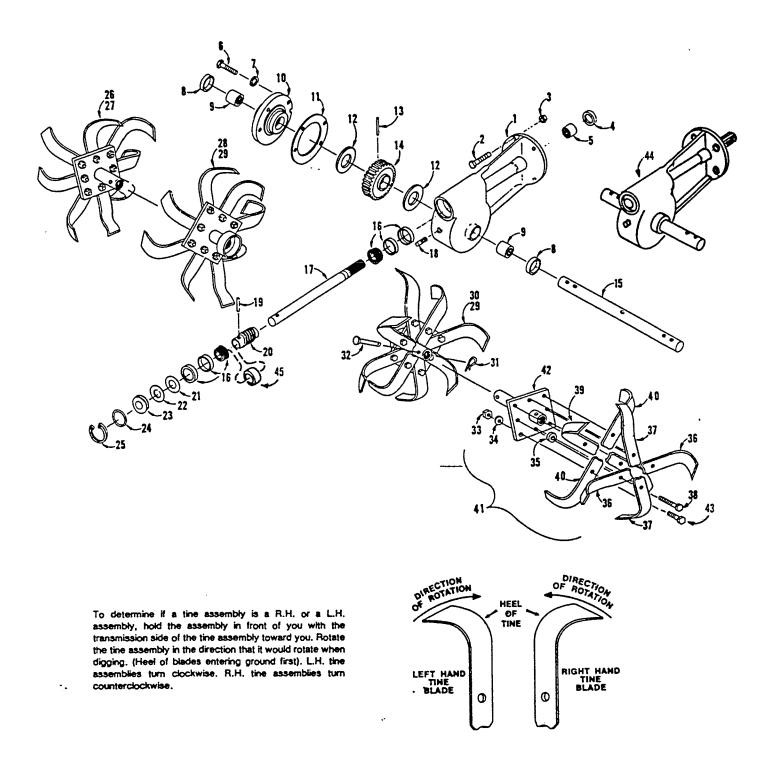
P/N 540740 57



KEY	PART		KEY	PART	
NO.	NO.	DESCRIPTION	NO.	NO.	DESCRIPTION
1.	615930	Bolt .500-13 x 4.00	28.	571679	Skid Bar Weldment
2.	571786	Weight - Plates (12) Required	29.	617514	Self Tap Screw .312-18 x .50
l		·	30.	615732	Bolt .250-20 x .62
			31.	571828	Bracket - Shift Lever
4.	616581	Nut .500-13 Center Lock	32.	616359	Knob - Shift Lever
5.	571414	Bracket - Dirt Shield	33.	571836	Shift Lever
6.	616300	Nut .375-16	34.	616177	Screw No. 10-24 x .50
8.	504548	Nut .250-20 Center Lock	35.	616615	Nut No. 10-24 Center Lock
9.	615690	Flat Washer	36.	572107	Dirt Shield Weldment
10.	615799	Bolt .250-20 x 2.75	37.	620286	Hinge
11.	590224	Chain Cover Assembly	38.	572115	Flap - Dirt Shield
12.	619957	Wheel L.H	39.	616342	Nut .312-18 Center Lock
13.	619940	Wheel R.H. (Not Shown)	40.	571372	Support Bar
14.	506538	Clevis Pin	41.	620310	Pusher - Depth Bar
15.	616227	Hair Pin	42.	155184	Spacer
16.	620039	Axle Weldment	43.	623058	Spring
17.	618025	Spindle	44.	615658	Lockwasher .
18.	617233	Bearing-Needle	45.	616565	Seal-Axle
19.	620013	Sprocket Weldment	46.	571935	Depth Bar
20.	619999	Chain No. 40	47.	615831	Bolt .312-18 x 1.25
21.	619981	Chain No. 41	48.	571323	Brace - Transmission
22.	620021	Sprocket - Transmission	49.	620062	Collar - Axle
23.	620807	Snap Ring	50.	571307	'U' Bracket - Shifter
24.	618066	Spacer - Cup	51.	615724	Flat Washer .500 Nom.
25.	617589	Bushing - Oilite	52.	615690	Flat Washer .250 Nom.
26.	456780	Bolt .375-16 x 2.50	53.	616144	Bolt .250-28 x .50
27.	572081	Sheave Cover	54.	571984	Side Plate R.H. (Not Shown)
			55.	571992	Side Plate L.H.

59

P/N 540740



## IF YOUR TILLER HAS STANDARD (FORWARD) ROTATING TINES, ORDER PARTS FROM THIS LIST

#### KEY PART NO. NO. DESCRIPTION 1. 519785 Trans. Cast. w/Brngs & Seals 457176 Bolt .375-16 x 1.25 Hex 3. 624908 Nut .375-16 Center Lock 4. 616383 Oil Seal - Worm Shaft 5. 616524 Bearing-Needle-Worm Shaft 6. 617019 Bolt .312-18 x .88 Hex 7. 615575 Lockwasher .312 Nom. 8. 616391 Oil Seal - Axle 9. 617241 Bearing-Needle-Axle 10. 616391 Cover Plate w/Bearing, & Seal 617035 11. Gasket 12. 616417 **Thrust Washer** 13. 616466 Drive-Lok Pin .375 x 2.00 14. 624460 Worm Wheel 15. 623744 Axle 16. 545582 Tapered Bearing Assembly 17. 624478 Worm Shaft 18. 616912 Pipe Plug 19. 616458 Roll Pin .250 dia. x 1.25 20. 624411 21. 621334 SHIM .003 (As required) 22. 621342 SHIM .005 (As required) 23. 616433 Seal Plug 24. 616441 'O' Ring 25. 616425 Snap Ring 571521 Tine Assembly L.H. Extension 26. Tube & Plate Widm. L.H. Ext. 27. 617738 28. 571299 Tine Ass'y L.H. Basic 29. 617720 Tube & Plate Weldment-Basic 30. 571505 Tine Assembly R.H. Basic 31. 616227 Hair Pin 32. 616532 Clevis Pin 33. 615633 Nut .375-24 Hex 34. 615666 Lockwasher .375 Nom. 35. 617787 Spacer 36. 616656 Tine Blade R.H. Short 37. 616649 Tine Blade L.H. Short 38. 624957 Bolt .375-24 x 1.25 Hex 39. 617209 Tine Blade R.H. Long 40. 617217 Tine Blade L.H. Long Tine Assembly R.H. Ext. 41. 571513 Tube & Plate Weld. R.H. Ext. 42. 617746 43. 624940 Bolt 3/8 - 24x1 Gr. 5 44. 624486 Transmission Assembly

IF YOUR TILLER HAS COUNTER ROTATING TINES, OR DUAL ROTATING TINES, ORDER PARTS FROM THIS LIST

KEY	PART	<del></del>
NO.		DESCRIPTION
1.	51978	
2.	45717	
3.	62490	
4.	61638	3 Oil Seal - Worm Shaft
5.	61652	
6.	61701	9 Bolt .312-18 x .88 Hex
7.	61557	Lockwasher .312 Nom.
8.	61639	Oil Seal - Axle
9.	61724	Bearing-Needle-Axle
10.	61639	
11.	617035	Gasket
12.	616417	
13.	616466	Drive-Lok Pin .375 x 2.00
14.	624452	
15.	623744	Axle
16.	545582	Tapered Bearing Assembly
17.	624478	Worm Shaft
18.	615500	Pipe Plug
19.	616458	Roll Pin .250 dia. x 1.25
20.	624429	1
21.	621334	1
22.	621342	
23.	616433	
24.	616441	1
25.	616425	1 - · · · · · · · · · · · · · · · · · ·
26.	571513	the state of the s
27.	617746	1
28.	571505	
29. 30.	617720	The state of the s
30.	571299	1
31.	616227	Hair Pin Clevis Pin
33.	616532 615633	
34.	615666	l
35.	617787	Lockwasher .375 Nom. Spacer
36.	616649	•
37.	616656	
38.	624957	
39.	617217	Bolt .375-24 x 1.25 Hex
40.	617209	Tine Blade L.H. Long Tine Blade R.H. Long
41.	571521	Tine Assembly L.H. Ext.
42.	617738	Tube & Plate Weld, L.H. Ext.
43.	624940	Bolt 3/8 - 24x1 Gr. 5
44.	624494	
45.	623504	Transmission Assembly Collar
	623304	Collai

517037 SHIM KIT — Consists of (5) .005 thick shims and (1) .003 thick shim. End play in worm shaft to be shimmed to 0 to .005 clearance.

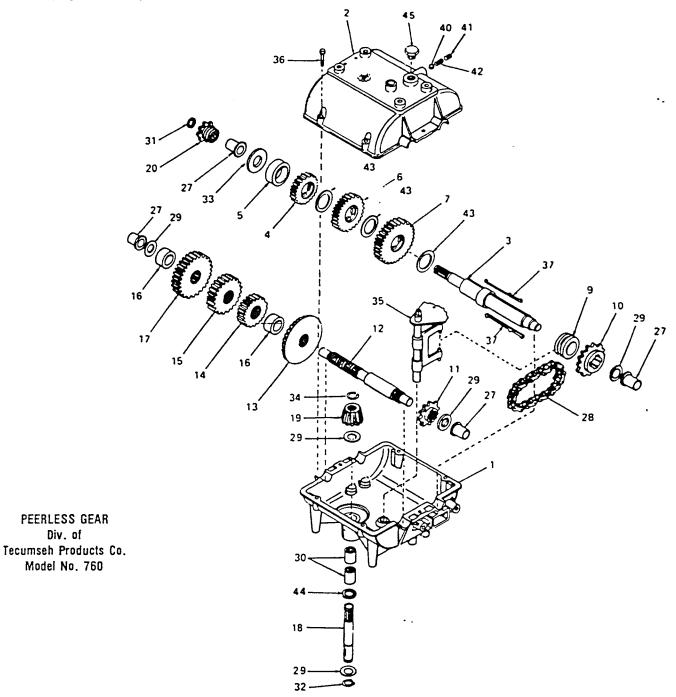
45.

623504

94799-Model: 23-8000E N 54484-44-03454E

#### WHEEL DRIVE TRANSMISSION

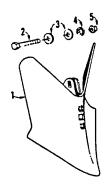
If you should require parts for this transmission, look in the Yellow Pages of your phone book under "Engines-Gasoline" for your nearest Tecumseh Dealer.



Ref.	Part		Ref.	Part		Ret.	Part	
No.	Na.	Part Name	No.	No.	Part Name	No.	No.	Part Name
1	770061	Case, Transmission	14	778136	Gear, Spur (15 teeth)	32	792035	Ring, Retaining
2	772083	Cover, Transmission	15	778127A	Gear, Spur (25 teeth)	33	780109	Washer
3	776164	Shaft, Output	16	786071	Spacer	34	788040	Ring, Retaining
4	778122A	Gear, Spur (22 teeth)	17	778128A	Gear, Spur (28 teeth)	35	784270	Rod & Fork Assy., Shift
5	786072	Spacer	18	776135	Shaft, Input	36	792073	Screw, Hex hd. taptite, 1/4-20 x 1-1/4
6	778123A	Gear, Spur (25 teeth)	19	778113A	Bevel Pinion, Input	37	792089A	Key
7	778125	Gear Spur (35 teeth)	20	786047	Sprocket (8 teeth)	40	792077	Ball, Steel, 5/16"
9	784266	Collar, Shift	27	780105	Bushing, Flanged	41	792078	Screw, Set, 3/8-16 x 3/8
10	786083	Sprocket (18 teeth)	28	786081	Chain, Roller No. 41 chain, 24 links	42	792079	Spring
11	786082	Sprocket (9 teeth)	29	,780072	Race, Thrust	43	780108	Washer, Thrust
12	776134	Shaft, Counter	30	780086	Bearing, Needle	44	792001	"O" Ring
13	778137	Gear, Bevel (42 teeth)	31	792072	Ring, Retaining	45	792074	Plug

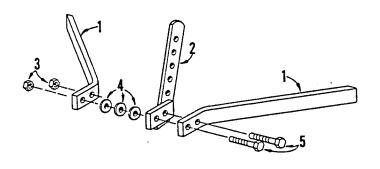
# **ATTACHMENTS**

### **FURROWER ATTACHMENT**



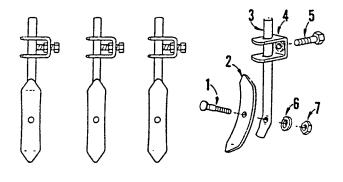
KEY NO.	PART NO.	DESCRIPTION
1	619643	Furrower WLDT
2	615740	Bolt 3/8-16 x 1½
3	616854	Flat Washer
4	615666	Lockwasher
5	615641	Nut 3/8-16

#### **VEE BAR ATTACHMENT**



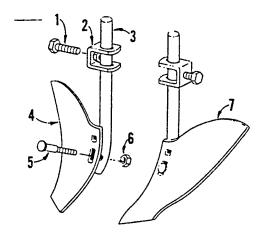
KEY NO.	PART NO.	DESCRIPTION
1	572933	Vee Bar
2	572925	Adaptor WLDT
3	624908	Locknut
4	616854	Flat Washer
5	615906	Bolt 3/8-16 x 2
1		

### **CULTIVATOR ATTACHMENT**



KEY NO.	PART NO.	DESCRIPTION
1	615476	Plow Bolt
2	620906	Tooth Point
3	620914	Bar-Tooth Point
4	616318	Clip WLDT
5	615609	Bolt 1/2-20 x 11/2
6	615666	Lockwasher
7	615641	Nut

#### HILLER-FURROWER



KEY NO.	PART NO.	DESCRIPTION
1	615609	Bolt 1/2-20 x 11/2
2	616318	.Clip WLDT
3	620914	Bar
4	619627	Turn Shovel R.H.
5	615476	Plow Bolt
6	624908	Locknut
7	619635	Turn Shovel L.H.