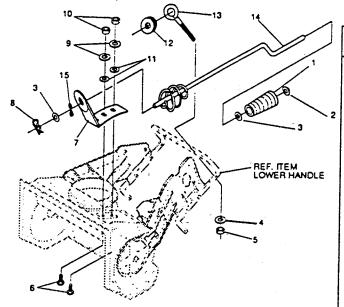


REF. NO.	PART NO.	PART NAME
1	658056	Handle, Upper
2	658057	Grip, Handle 7/8" x 24"
3	310045	*Nut, Hex, 5/16-18 Thd.
4	673509	Knob, Tee
5	150201	Washer, Formed
6	382309	*Screw, Hex, 1/4-20 x 1-1/4 ln.
7	715300	*Washer, Flat
8	616375	*Nut, Lock, 1/4-20 Thd.
9	151928	Bolt, Saddle
10	658058	Handle, Lower
11	646099	Key, Switch Box
12	627216	Screw, Phillips Head 10-24 x 1-3/4
13	452318	Nut, Hex Nylock 10-24

^{*} Indicates Standard Hardware Items.

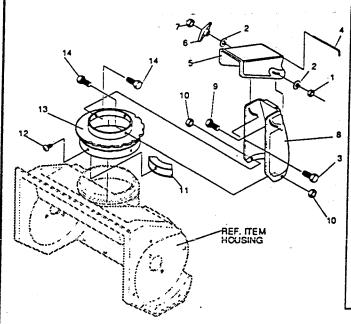
CHUTE CONTROL ROD REPAIR PARTS



REF. NO.	PART NO.	PART NAME
1	698852	Grip, Chute Control Rod
2	152926	Cap Nut, Push-On
3	715417	Washer, Flat, 13/32 In.
4	150185	*Washer, Split Lock
5	715524	Nut, Hex Jam, 3/8-16 Thd.
6	313510	Bolt, Carriage, 5/16-18 x 3/4 ln.
7	698980	Bracket, Chute Rotate
8	715029	Pin, Cotter
9	311118	*Washer, Split Lock
10	310045	*Nut, Hex, 5/16-18 Thd.
11	715185	Washer, Flat
12	672220	Grommet, Eye Bolt
13	381921	Bolt, Eye
14	646100	Control Rod, Chute
15	166657	Washer, Wave

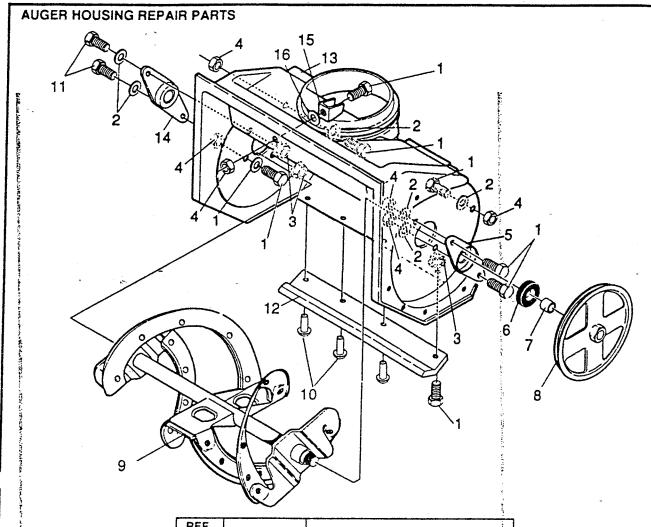
^{*} Indicates Standard Hardware Items.

DISCHARGE CHUTE REPAIR PARTS



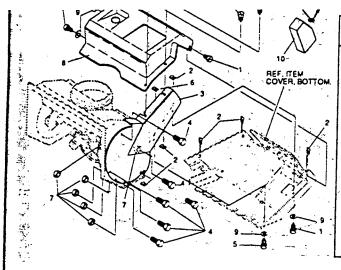
REF. NO.	PART NO.	PART NAME
1 2 3 4 5 6 7 8 9 10 11 12	616342 715185 709542 645887 667832 673509 310045 667831 157321 709546 667868 612754 667869	Nut, Lock, 5°16-18 Thd. Nut, Lock, 5°16-18 Thd. Washer, Flat Bolt, Carriage, 5/16-18 x 1-1/4 In. Wire, Deflector Chute Hinge Deflector, Chute Upper Knob, Plastic Tee Nut, Hex. 5/16-18 Thd. Chute, Discharge, Lower Screw, Slt Ma, 5/16-18 x 3/4 In. Nut, Wd Fl LK, 1/4-20 Thd. Guide, Chute Screw, WA Tap, 10-16 x 1/2 In. Ring, Discharge Chute Rotation
14	457044	Screw, HHC, 1/4-20 x 1/2 ln.

^{*} Indicates Standard Hardware Items.



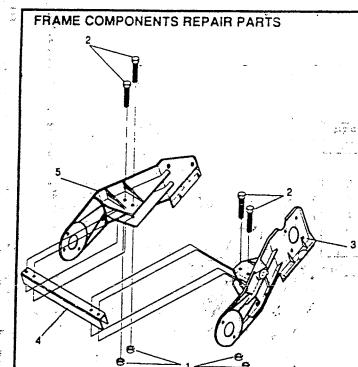
382705 715300 715078 616375	*Screw, Hex, 1/4-20 x 5/8 ln. *Washer, Flat .286 x .63 x .065 Nut, Wd Fl Lk, 1/4-20 Thd.
715078	*Washer, Flat .286 x .63 x .065 Nut, Wd Fl Lk, 1/4-20 Thd.
	Nut, Wd Fl Lk, 1/4-20 Thd.
616375	***************************************
	*Nut, Lock, 1/4-2 Thd.
513505	Bearing, Retainer
708982	Bearing, Ball
382926	Spacer
709617	Pulley, Auger
709618	Auger Assembly (Black)
66691	Rivet
50169	Screw, Hex, 1/4-20 x 1 in.
13506	Scraper, Bar
67870	Housing, Auger and Ring (Black)
13507	Bearing, Flange
67845	Bracket, Stop
58212	Washer, Flat .333 x .87 x .119
	708982 882926 709617 709618 66691 50169 13506 67870 13507 67845

* Indicates Standard Hardware Items.



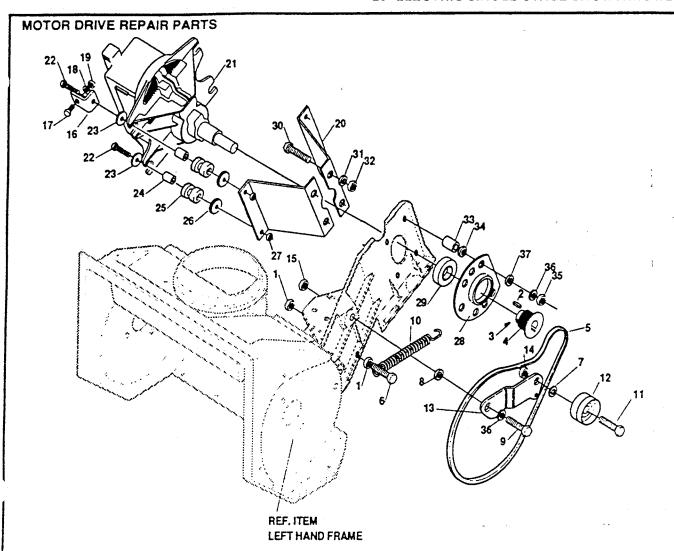
REF.	PART NO.	PART NAME
1 2 3 4 5 6 7 8 9 10 11	449587 381962 452318 698993 715300	1

* Indicates Standard Hardware Items.



	REF. NO.	PART NOAR NO PART NAME	_
	1	150391 5 Nut, Lock, 1/4-20 Thd.	
	2 🚟	150433 Screw, Hex, 1/4-20 x 2 ln.	
	3	₹ 698995 : Frame, Side LH	
ı	4	613508 Channel, Support	
ı	5	698996 Frame, Side RH (Black)	
l	1		

Indicates Standard Hardware Items.



REF. NO.	PART NO.	PART NAME	REF. NO.	PART NO.	PART NAME
1	310052	* Nut, 1/4-20	20	698999	Bracket
2	153056	Key	21	630518	Motor/Switchbox Assembly
3	162644	Screw, Set. 1/4-20 x 3/8 In.	22	450379	Screw, 1/4-20 x 1.75
4	709619	Pulley Motor	23	382687	Washer
5	709620	V-Belt	24	699001	Spacer
6	157883	Screw Hex SL WA, 1/4-20 x 1 In.	25	699002	Grommet
7	715417	Washer 3/8 In.	26	699003	Washer Cup
8	707067	Bushing	27	452615	Lock Nut
9	450346	Bolt, 5/16-18 x 3/4 In.	28	699004	Retainer
10	709527	Spring	29	708982	Screw
11	159020	*Screw, Hex, 3/8-16 x 1.50 ln.	30	380055	Screw
12	709621	Pulley Idler	31	311118	Lock Washer
13	698997	Arm, Idler	32	310045	Nut
14	159657	Nut, Jam, 3/8-16 Thd.	33	699005	Spacer
15	616342	*Nut, Lock, 5/16-18 Thd.	34	699006	Washer, Shoulder
16	698998	Bracket	35	310151	Lock Nut, Nylon
17	382705	Screw, 1/4-20 x 5/8 ln.	36	715185	Washer
18	715094	Lockwasher	37	166747	Washer Flat
19	310052	Nut	-	630012	Rectifier, Full Wave

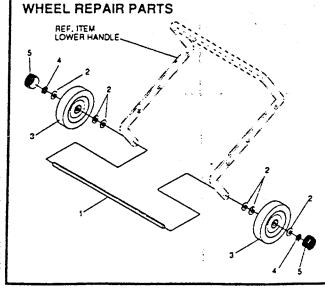
Indicates StandardH ardware Items.

(?

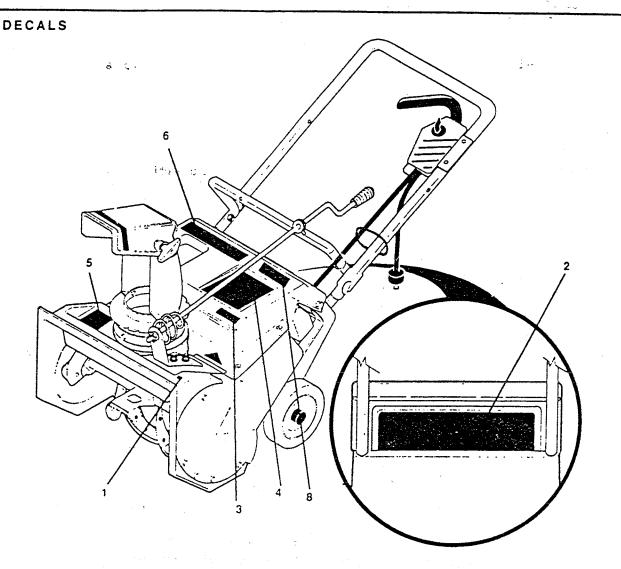
REF. ITEM LOWER HANDLE

2.0		
REF. NO.	PART NO.	PART NAME
1	382309	*Screw, Hex, 1/4-20 x 1-1/4 ln.
2	715300	*Washer, Flat
3	699007	Cover, Bottom (Black)
4	616375	*Nut, Lock, 1/4-20 Thd.
5	699008	Cover (Black)
- 6	382432	Screw, 1/4-14 x 3/4 SLWATAP
: 7	381954	Nut, 1/4-14 Speed J Type
8	. 110379 ₋	Clip, Cable
9	152900	Screw, Hex, 1/4-20 x 1-1/2 ln.

^{*} Indicates Standard Hardware Items.



REF. NO.	PART NO.	PART NAME
1	667871	Axle, Shaft
2	583284	Washer, Flat
3	043247	Tire & Rim
4	380295	Ring, Retaining
5	699009	Hub Cap



REF. NO.	PART NO.	PART NAME
1 2 3 4 5 6 7	677682 690245 690246 690247 690248 690243 690249	Decal, Danger Auger (LH) Decal, Control Panel Decal, 20" Electric Decal, Danger Instruction Decal, Danger Chute (RH) Decal, Snowchief Decal, Caution Snow Removal