

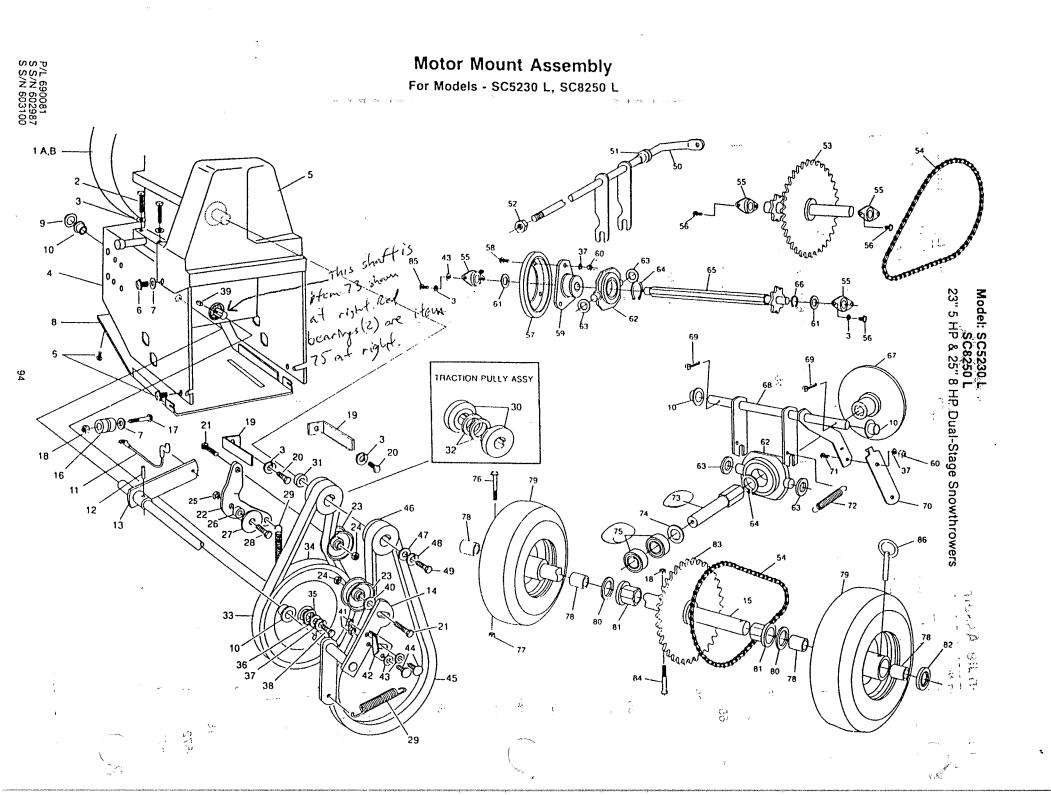
Model: SC5230 L SC5230 L 23" 5 HP & 25" 8 HP Dual-Stage Snowthrowers

Upper Handle Assembly Т

311118 5/16 lockwasher

			· · · · · · · · · · · · · · · · · · ·	1	25" 8 HP Dual-Stage Snowthrowers	
Ref. No	D. Part No.	Description	Ref. No.	. Part No.	Description	
1	664722	Clutch handle R.H.	34	697656	Upper handle	
· 2	664730	Clutch handle L.H.	35	645614	Clutch cable	
[.] 3	713180	Cam lock	36	150250	5/16-18 x 1-1/2 bolt	
4	657361	Clutch handle bracket	37	312280	5/16-18 x 1-3/4 bolt	
5	666644	Bracket light	38	715177	5/16-18 locknut	
6	657411	Pin latch	39	456780	3/8-16 x 2-1/2 bolt	
7	152926	3/8 cap retainer	40	150185	3/8 lockwasher	
8	664789	Console bracket standard	41	715391	3/8-16 hex nut	
9	657312	Bracket console support	42	657270	Spacer	
10	315085	5/16-18 x 1/2 self tapping	43	645622	Spring auger clutch	
	715050	SCrew	44	709303	Spring drive clutch	
11	715052	1/4-20 x 1/2 bolt	45 ·	657247	Lower handle	
12	715094	1/4 lockwasher	46	312066	5/16-18 x 3/4 bolt	
13	310052	1/4-20 hex nut	47	310045	5/16-18 hex nut	
14	153007	1/4-20 x 1/2 self tapping screw	48	672253	Handle crank	
15	673491	Console standard (without remote chute)	49	662791	Crank	
16	112169	Control knob	50	458984	3/8 eye bolt	
17	657288	Speed control lever	51	672220	Grommett	
18	312322	3/8-16 x 1-3/4 bolt	52	715524	3/8-16 jam nut	
19	645630	Spring	53	313510	5/16-18 x 3/4 carriage bolt	
20	715417	3/8 flat washer	54	697664	Bracket chute rotate L.H.	
21	451195	3/8-16 locknut	55	697672	Bracket chute rotate R.H.	
22	673483	Rubber pad	56	697680	Rod chute control	
23	666651	Spring cam assist	57	157339	1/2-20 jam nut	
24	151472	3/32 x 1 cotter pin	58	457523	5/16-18 x 3/4 self tapping	
25	150391	1/4 x 20 locknut	59	672964	screw Plastic stop	
26	672956	Plastic cap	60	311035	1/2 lockwasher	
27	715029	3/32 x 3/4 cotter pin		630160	(Not shown) Light kit	
28	715185	5/16 flat washer			Model 8250 w/o alt.	
29		Rod speed control		630137	Model 8250 with alt.	
30	152934	5/16-24 hex nut				
31		Adaptor				
32	707372	Ball joint				
ł	1					





Motor Mount Assembly

Model: SC5230 L SC8250 L 23" 5 HP & 25" 8 HP Dual-Stage Snowthrowers

r

	• •		••	
Ref No		Part No.		
1A 1B 2 3 4 5 6 7 8 9 10 11 12 13		615831 311118 709253 709261 153007 7153007 153205 672261 382721 153106 709105	3	5 HP e 8 HP e 5/16 - 1 5/16 Lo Motor n Belt cou 1/4 - 20 1/4 Fiat Bottom Push nu Plastic I Cable e Roll pin Auger c lever
14 15 16 17 18 19 20 21 22 23 24 25 26 27		709188 709170 709071 450379 150391 709063 382689 153015 709097 170530 159657 310151 382754 153247		Auger ci Axle Spool 1/4 - 20 1/4 - 20 Belt guid 5/16 - 22 3/8 - 16 Idler leve Idler pull 3/8 - 16 5/16 - 12 Bushing 5/16 x 1- washer
28 29 30 31 32 33 34 35 36 37 38 39 40 41 42 43 44		450346 775718 709055 382713 382747 709212 382291 382697 715094 382796 715197 715417 715417 715417 709196 715185 50011		Vasinei 5/16 - 18 Idler spri Traction Cranksha Pulley sp Traction Traction Wave wa 1/4 x 1 F 1/4 Split 1/4 - 20 3/16 Squ 3/16 Squ 3/16 Squ 3/16 Squ 3/16 Squ 1/4 - 20 k Store that 5/16 Flat 1/4 - 20 k Solt

....

2 . جر ت ---

boît

÷

,

5 ~

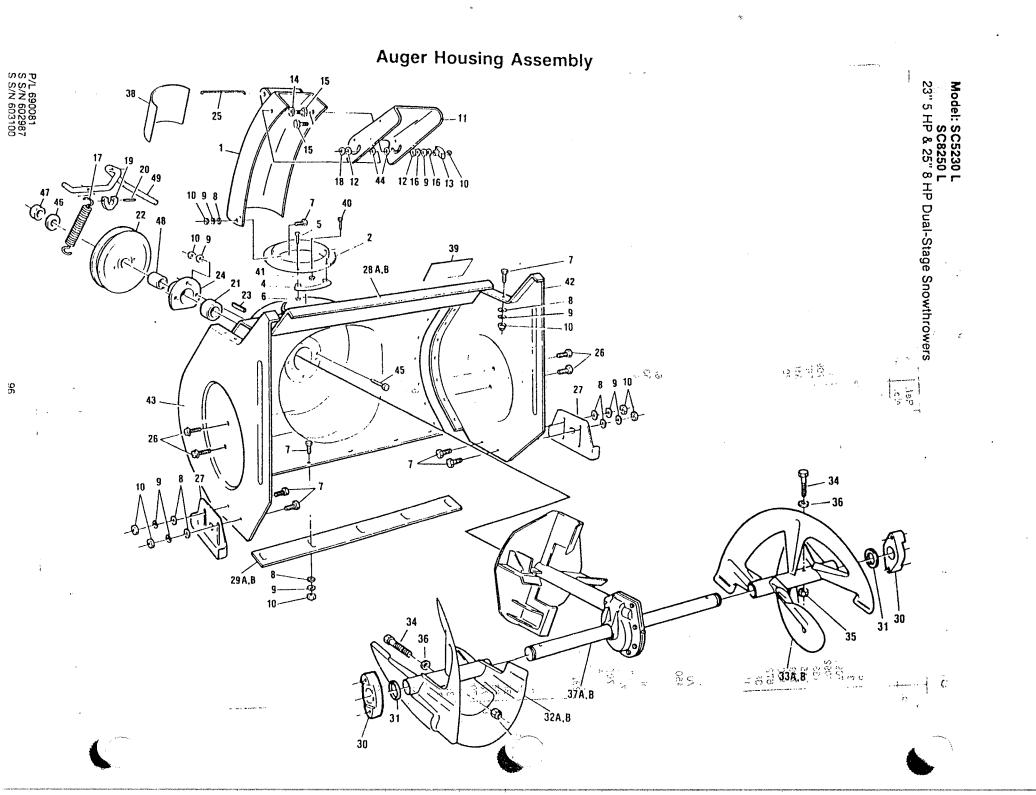
ž

. .

ي م

engine 45 707222 Auger belt engine 46 707257 Engine pulley Engine pulley 47 15023 38 Spin lockwasher more 46 707257 88 Spin lockwasher more 46 707257 88 Spin lockwasher more 45 70823 Speed selicit lever 20 x 1/2 Selit spin 51 382162 Plastic bushing panel 53 709121 Jack shaft panel 54 70960 Chain A20 x 40P periever 56 710737 Bearing 57 periever 56 71055 516 - 18 x 1/2 Selit Iapping screw clutch assy. 59 709227 Fraction wheel Nub 10 0 x 1/34 Bolt 61 332273 Waster 12 0 x 1/34 Bolt 61 133228 1-14 Retainer ring 0 x 1/34 Bolt 61 133227 1/4 - 20 hok nut 0 x 1/4 Bolt 61	Description	Ref. No.		Description
	engine engine engine 18 x 1.25 bolt Lockwasher mount w/decal over 20 x 1/2 Sell tap at washer m panel nut c bushing eye lever in clutch cable clutch assy. 20 x 1-3/4 Bolt to Nylock nut uide 24 x 5/8 Bolt 6 x 1-1/4 Bolt ver ulley 6 Jam nut 18 Nylock nut 18 Nylock nut 18 x 3/4 Bolt oring n pulley thatt washer spacer n belt n pulley washer Flat washer 0 x 5/8 Bolt quare key t washer 2 x 5/8 Carr.	No. 45 46 47 48 49 50 53 54 55 57 56 57 58 59 60 612 63 64 65 66 67 73 74 75 76 77 78 80 81 283 84 87 88 87 87 88 87	 Part No. 707232 707257 153031 153023 312363 709238 382162 310011 709089 707737 315085 707141 449587 709220 31052 382739 662833 153155 153262 709246 382671 709287 709287 709162 317016 709162 317016 709162 317016 709162 317016 709147 449587 662858 709295 382788 708784 042846 708156 709311 663476 709329 153148 312082 153619 630111 409375 	Auger belt Engine pulley 3/8 x 1-1/4 Flat washer 3/8 Split lockwasher 3/8 - 24 x 1 Bolt Speed select lever Plastic bushing 3/8 - 16 Center locknut Jack shaft Chain 420 x 40P Bearing 5/16 - 18 x 1/2 Self tapping screw Friction wheel 1/4 - 20 x 5/8 Bolt GR5 Friction wheel hub 1/4 - 20 hex nut Washer Trunion bearing Trunion washer 1-1/4 Retainer ring Hex shaft Retainer ring Friction disc Traction spring lever 1/4 - 20 tocknut Washer 1/4 - 20 tocknut Washer Ball bearing Shear bolt 1/4 - 20 tocknut Wheel bushing 1/3 x 5 00-6 wheel (HOG) 3/4 x 1-1/8 Washer Axle bearing Retainer ring Sprocket 35 T 1/4 - 20 x 2-1/4 Bolt 5/16 - 18 x 1/2 Bolt Click pin Sciention (Not showh) electric
P/L 690081				

رین ۱۰۰۰ ور



Auger Housing Assembly

()

Model: SC5230 L SC8250 L 23" 5 HP & 25" 8 HP Dual-Stage Snowthrowers

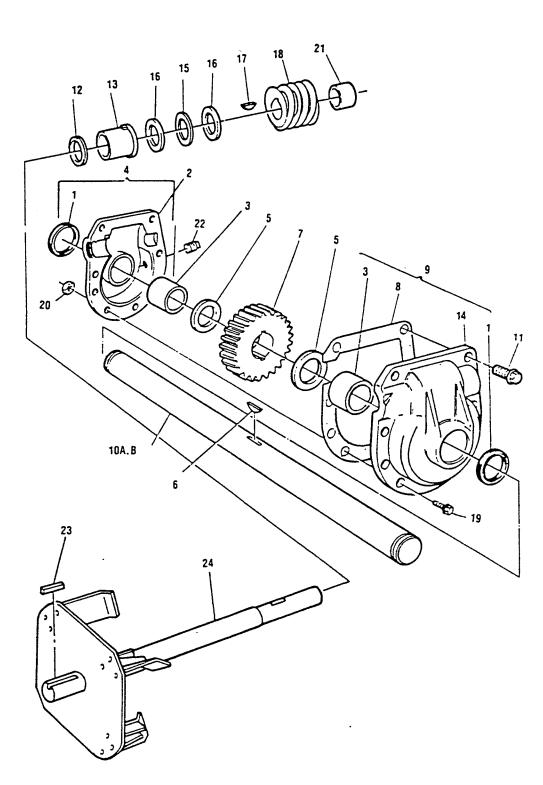
*

Reference No. Part No.		Description			
1	709337	Chute extension			
2	709345	Flange			
4	697698	Retainer			
5	458232	8-32 x 1/2 bolt			
6	154096	8-32 locknut			
7	313510	5/16-18 x 3/4 carriage bolt			
8	715185	5/16 flat washer			
9	311118	5/16 lockwasher			
10	310045	5/16 hex nut			
11	709352	Chute deflector			
12	672972	Plastic washer			
13	673509	Wing knob			
14	461996	7/16 flat washer			
15	313502	5/16-18 x 1 carriage bolt			
16	715417	3/8 flat washer			
17	709527	Return spring			
18	310151	5/16-18 locknut			
19	709519	Pad, auger impeller brake			
20	153106	5/32 x 7/8 roll pin			
21	708982	Ball, bearing			
22	709360	Auger pulley 6.5"			
23	446583	3/16 key			
24	667816	Retainer, bearing			
25	666677	Wire chute hinge			
26	457523	5/16-18 x 3/4 self tapping screw			
27	662569	Height adjustor			
28A	709378	Auger housing 23'			
28B	709386	Auger housing 25"			
29A	709394	23" scraper bar			
29B	709402	25" scraper bar			
30	707661	Bushing auger shaft			
31	153387	Washer			
32A	709410	23" serrated auger R.H.			
32B	709428	25" serrated auger R.H.			
· 33A	709436	23" serrated auger L.H.			
33B	709444	25" serrated auger L.H.			
34	708206	1/4-20 x 1-3/4 bolt			
35	152967	1/4-20 locknut			
36	672980	Spacer			
37A	709451	23" gear box assembly			
37B	709469	25" gear box assembly			
38	677690	Decal - Danger			
39	677682	Decal - Danger			
40	150169	1/4-20 x 1 bolt			
41	452615	1/4-20 locknut			
42	709477	Side plate L.H.			
43	709485	Side plate R.H.			
44	380097	Plastic washer			
45	312074	5/16 - 18 x 5/8 Bolt GR2			
46	460824	1/2 washer			
47	616375	1/2 - 20 locknut			
48	709493	Spacer impeller			
49	709501	Rod, brake arm			

Model: SC5230 L SC8250 L 23" 5 HP & 25" 8 HP Dual-Stage Snowthrowers

•

Gear Box Assembly



Model: SC5230 L SC8250 L 23" 5 HP & 25" 8 HP Duel

Gear Box Assembly

· -- · --- .

૾ૻ૱

17

Math. 11.

`--

Model: SC5230 L SC8250 L 23" 5 HP & 25" 8 HP Dual-Stage Snowthrowers

e*

Reference No.	Part No.	Description	
1	707471	Seal	
2	707547	Housing L.H.	
3	707463	Bearing	
4	707455	Housing assembly L.H.	
5	707430	Race thrust	
6	153353	Key Woodruff #91	
7	707422	Worm gear	
8	707448	Gasket	
9	707489	Housing assembly R.H.	
10A	662494	25'' auger shaft	
10B	662486	23'' auger shaft	
11	153361	5/16-24 x 1-1/2 bolt	
12	153346	Ring quad	
13	583126	Bearing impeller shaft	:
14	707539	Housing R.H.	
<u>†</u> 15	707562	Bearing needle	
16	612861	Race thrust	
17	153080	Key 3/16''	
18 .	707513	Worm	
19	153064	5/16-24 x 1 bolt	
20	153189	5/16-24 flange locknut	
21	707505	Bearing impeller shaft	
22	153288	Grease plug	
23	446583	3/16'' key	l
24	709535	Impeller shaft assy.	
	709451	23''gear box assembly (complete)	
	709469	25'' gear box assembly (complete)	